1512 S BATAVIA AVENUE GENEVA, IL 60134 630-232-0104 An MALION Technical Center

RIVERBANK.ALIONSCIENCE.COM FOUNDED 1918 BY WALLACE CLEMENT SABINE

Test Report

FOR: **ezoBord**

Elgin, IL

Sound Absorption RAL-A18-331

Page 1 of 9

CONDUCTED: 2018-10-03

ON: Ceiling Baffle system 2 in. (50 mm) Rombo/Nelio

TEST METHOD

Riverbank Acoustical LaboratoriesTM is accredited by the U.S. Department of Commerce, National Institute of Standards and Technology (NIST) under the National Voluntary Laboratory Accreditation Program (NVLAP) as an ISO 17025:2005 Laboratory (NVLAP Lab Code: 100227-0) and for this test procedure. The test reported in this document conformed explicitly with ASTM C423-17: "Standard Test Method for Sound Absorption and Sound Absorption Coefficients by the Reverberation Room Method." The specimen mounting was performed according to ASTM E795-16: "Standard Practices for Mounting Test Specimens During Sound Absorption Tests." A description of the measuring procedure and room qualifications is available upon request.

DESCRIPTION OF THE SPECIMEN

The test specimen was designated by the manufacturer as Ceiling Baffle system 2 in. (50 mm) Rombo/Nelio. A full internal inspection performed on the test specimen by Riverbank personnel verified the manufacturer's description.

Baffles

Material: Polyethylene terephthalate

Dimensions: 9 @ 2409.82 mm (94.875 in.) x 196.85 mm (7.75 in.) Composition: Two panels per baffle@ 9.4 mm (0.37 in.) thick each

36.83 mm (1.45 in.) thick space between panels

Overall Weight: 12.36 kg (27.25 lbs)

Mounting Rails

Material: Metal

Dimensions: 3 @ 2457.45 mm (96.75 in.) x 44.45 mm (1.75 in.)

Thickness: 23.88 mm (0.94 in.)

Installation: Hung from test chamber cable array, spaced 609.6 mm (24 in.) on center

Baffles mounted perpendicular to rails via matching cutouts

Overall Weight: Rails @ 2.72 kg (6 lbs)

Additional mounting hardware (cables, ties) @ 0.23 kg (0.5 lbs)

Spacers

Material: Polyethylene terephthalate

Dimensions: 48 @ 247.65 mm (9.75 in.) x 44.45 mm (1.75 in.)

Thickness: 9.52 mm (0.375 in.)

Installation: Inserted on rails between baffles, two per rail per space

Baffles spaced 298.45 mm (11.75 in.) on center

Overall Weight: 0.79 kg (1.75 lbs)



® RIVERBANK ACOUSTICAL LABORATORIES IS ACCREDITED BY NVLAP (LAB CODE 100227-0) FOR ACOUSTICAL TESTING SERVICES IN ACCORDANCE WITH ISO/IEC 17025:2005 AND FOR THIS PROCEDURE. THIS REPORT MUST NOT BE USED BY THE CLIENT TO CLAIM PRODUCT CERTIFICATION, APPROVAL, OR ENDORSEMENT BY RAL, NVLAP, NIST, OR ANY AGENCY OF THE U.S. GOVERNMENT. THIS REPORT SHALL NOT BE MODIFIED WITHOUT THE WRITTEN APPROVAL OF RAL. THE RESULTS REPORTED APPLY ONLY TO THE

SPECIFIC SAMPLE SUBMITTED FOR TESTING; RAL ASSUMES NO RESPONSIBILITY FOR THE PERFORMANCE OF ANY OTHER SAMPLE.

1512 S BATAVIA AVENUE GENEVA. IL 60134 630-232-0104

An MALION Technical Center

RIVERBANK.ALIONSCIENCE.COM FOUNDED 1918 BY WALLACE CLEMENT SABINE

Test Report

ezoBord 2018-10-03 RAL-A18-331 Page 2 of 9

Physical Measures

2.46 m (96.75 in) wide by 2.41 m (94.875 in) long Dimensions:

Thickness: 0.22 m (8.75 in) Weight: 16.1 kg (35.5 lbs)

Test Environment

Room Volume: 291.98 m³

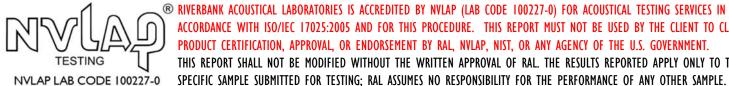
Temperature: $21.1 \,^{\circ}\text{C} \pm 0.0 \,^{\circ}\text{C}$ Relative Humidity: $71.8 \% \pm 1.0 \%$

Barometric Pressure: 97.9 kPa

The total absorptive area (all exposed surfaces) of all sound-absorbing units was 13.36 m² (143.77 ft²). The array of units covered 5.92 m² (63.74 ft²) of chamber floor surface (total treated area).

MOUNTING METHOD

Type J Mounting: The specimen is an array of nine (9) sound-absorbing baffles suspended from an array of cables such that the bottom surface of the baffles is located approximately 1168.4 mm (46 in.) above the horizontal test surface. The baffles were arranged in a single row, horizontally spaced 298.45 mm (11.75 in.) on center. This approximates the mounting method of a typical ceiling baffle installation.



1512 S BATAVIA AVENUE GENEVA, IL 60134 630-232-0104 An MALION Technical Center

Test Report

RIVERBANK.ALIONSCIENCE.COM FOUNDED 1918 BY WALLACE CLEMENT SABINE

> RAL-A18-331 Page 3 of 9

ezoBord 2018-10-03



Figure 1 - Specimen mounted in test chamber




Figure 2 - Detail of specimen material, spacers, and mounting method



® RIVERBANK ACOUSTICAL LABORATORIES IS ACCREDITED BY NVLAP (LAB CODE 100227-0) FOR ACOUSTICAL TESTING SERVICES IN ACCORDANCE WITH ISO/IEC 17025:2005 AND FOR THIS PROCEDURE. THIS REPORT MUST NOT BE USED BY THE CLIENT TO CLAIM PRODUCT CERTIFICATION, APPROVAL, OR ENDORSEMENT BY RAL, NVLAP, NIST, OR ANY AGENCY OF THE U.S. GOVERNMENT. THIS REPORT SHALL NOT BE MODIFIED WITHOUT THE WRITTEN APPROVAL OF RAL. THE RESULTS REPORTED APPLY ONLY TO THE

SPECIFIC SAMPLE SUBMITTED FOR TESTING; RAL ASSUMES NO RESPONSIBILITY FOR THE PERFORMANCE OF ANY OTHER SAMPLE.

1512 S BATAVIA AVENUE GENEVA. IL 60134 630-232-0104

An MALION Technical Center

RIVERBANK.ALIONSCIENCE.COM FOUNDED 1918 BY WALLACE CLEMENT SABINE

Test Report

RAL-A18-331 Page 4 of 9

ezoBord 2018-10-03

TEST RESULTS

Note: There is currently no standardized method for calculating Absorption Coefficients from spaced object absorbers. The sound absorption performance of spaced object absorbers should not be compared directly with specimens tested as a single rectangular area (e.g. mounting types A, E, etc.).

For the purposes of this test report, a single "unit" refers to the combination of one baffle and its immediately adjacent spacers.

1/3 Octave Center Frequency	Total Absorption		Absorption per Unit		
(Hz)	(m^2)	(Sabins)	(m ² /Unit)	(Sabins / Unit)	
100	0.72	7.72	0.08	0.86	
** 125	1.51	16.25	0.17	1.81	
160	1.14	12.26	0.13	1.36	
200	1.86	20.06	0.21	2.23	
** 250	2.24	24.07	0.25	2.67	
315	2.78	29.92	0.31	3.32	
400	3.09	33.21	0.34	3.69	
** 500	3.68	39.65	0.41	4.41	
630	4.07	43.82	0.45	4.87	
800	4.31	46.34	0.48	5.15	
** 1000	5.18	55.79	0.58	6.20	
1250	5.75	61.86	0.64	6.87	
1600	6.48	69.72	0.72	7.75	
** 2000	7.09	76.34	0.79	8.48	
2500	7.71	82.99	0.86	9.22	
3150	7.79	83.81	0.87	9.31	
** 4000	7.93	85.35	0.88	9.48	
5000	8.27	89.05	0.92	9.89	

Tested by

Report by

Malcolm Kelly

Erić P. Wolfram

Senior Experimentalist

Dean Victor

Acoustical Test Engineer

Laboratory Manager



® RIVERBANK ACOUSTICAL LABORATORIES IS ACCREDITED BY NVLAP (LAB CODE 100227-0) FOR ACOUSTICAL TESTING SERVICES IN ACCORDANCE WITH ISO/IEC 17025:2005 AND FOR THIS PROCEDURE. THIS REPORT MUST NOT BE USED BY THE CLIENT TO CLAIM PRODUCT CERTIFICATION, APPROVAL, OR ENDORSEMENT BY RAL, NVLAP, NIST, OR ANY AGENCY OF THE U.S. GOVERNMENT. THIS REPORT SHALL NOT BE MODIFIED WITHOUT THE WRITTEN APPROVAL OF RAL. THE RESULTS REPORTED APPLY ONLY TO THE SPECIFIC SAMPLE SUBMITTED FOR TESTING; RAL ASSUMES NO RESPONSIBILITY FOR THE PERFORMANCE OF ANY OTHER SAMPLE.

1512 S BATAVIA AVENUE GENEVA, IL 60134 630-232-0104 An MALION Technical Center

Test Report

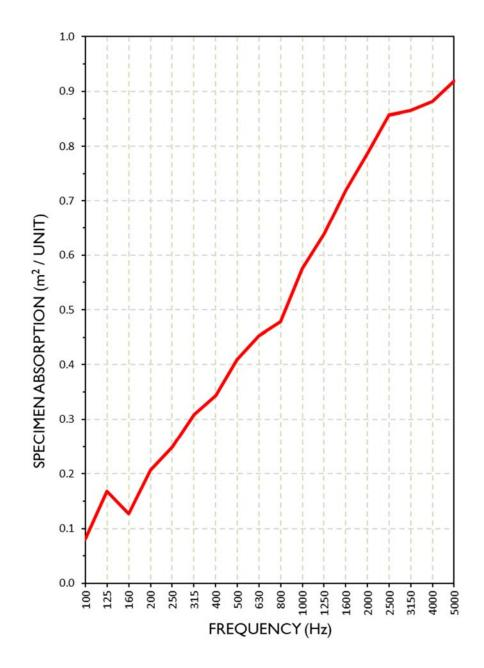
RIVERBANK.ALIONSCIENCE.COM FOUNDED 1918 BY WALLACE CLEMENT SABINE

ezoBord 2018-10-03

RAL-A18-331 Page 5 of 9

SOUND ABSORPTION REPORT

Ceiling Baffle system 2 in. (50 mm) Rombo/Nelio





® RIVERBANK ACOUSTICAL LABORATORIES IS ACCREDITED BY NVLAP (LAB CODE 100227-0) FOR ACOUSTICAL TESTING SERVICES IN ACCORDANCE WITH ISO/IEC 17025:2005 AND FOR THIS PROCEDURE. THIS REPORT MUST NOT BE USED BY THE CLIENT TO CLAIM PRODUCT CERTIFICATION, APPROVAL, OR ENDORSEMENT BY RAL, NVLAP, NIST, OR ANY AGENCY OF THE U.S. GOVERNMENT.

THIS REPORT SHALL NOT BE MODIFIED WITHOUT THE WRITTEN APPROVAL OF RAL. THE RESULTS REPORTED APPLY ONLY TO THE SPECIFIC SAMPLE SUBMITTED FOR TESTING; RAL ASSUMES NO RESPONSIBILITY FOR THE PERFORMANCE OF ANY OTHER SAMPLE.

1512 S BATAVIA AVENUE GENEVA, IL 60134 630-232-0104

An MALION Technical Center

RIVERBANK.ALIONSCIENCE.COM FOUNDED 1918 BY WALLACE CLEMENT SABINE

Test Report

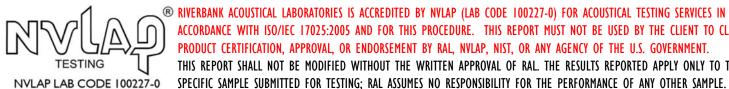
ezoBord 2018-10-03 RAL-A18-331 Page 6 of 9

APPENDIX A: Extended Frequency Range Data

Specimen: Ceiling Baffle system 2 in. (50 mm) Rombo/Nelio (See Full Report)

The following non-accredited data were obtained in accordance with ASTM C423-17, but extend beyond the defined frequency range of 100Hz to 5,000Hz. These unofficial results are representative of the RAL test environment only and intended for research & comparison purposes.

1/3 Octave Band Center Frequency	Total A	bsorption	Absorption	on per Unit
(Hz)	(m^2)	(Sabins)	(m ² /Unit)	(Sabins / Unit)
31.5	-1.86	-20.05	-0.21	-2.23
40	-0.14	-1.46	-0.02	-0.16
50	0.84	9.01	0.09	1.00
63	-0.79	-8.46	-0.09	-0.94
80	0.36	3.91	0.04	0.43
100	0.72	7.72	0.08	0.86
125	1.51	16.25	0.17	1.81
160	1.14	12.26	0.13	1.36
200	1.86	20.06	0.21	2.23
250	2.24	24.07	0.25	2.67
315	2.78	29.92	0.31	3.32
400	3.09	33.21	0.34	3.69
500	3.68	39.65	0.41	4.41
630	4.07	43.82	0.45	4.87
800	4.31	46.34	0.48	5.15
1000	5.18	55.79	0.58	6.20
1250	5.75	61.86	0.64	6.87
1600	6.48	69.72	0.72	7.75
2000	7.09	76.34	0.79	8.48
2500	7.71	82.99	0.86	9.22
3150	7.79	83.81	0.87	9.31
4000	7.93	85.35	0.88	9.48
5000	8.27	89.05	0.92	9.89
6300	8.54	91.89	0.95	10.21
8000	8.73	93.93	0.97	10.44
10000	8.71	93.78	0.97	10.42
12500	9.49	102.13	1.05	11.35



® RIVERBANK ACOUSTICAL LABORATORIES IS ACCREDITED BY NYLAP (LAB CODE 100227-0) FOR ACOUSTICAL TESTING SERVICES IN ACCORDANCE WITH ISO/IEC 17025:2005 AND FOR THIS PROCEDURE. THIS REPORT MUST NOT BE USED BY THE CLIENT TO CLAIM PRODUCT CERTIFICATION, APPROVAL, OR ENDORSEMENT BY RAL, NVLAP, NIST, OR ANY AGENCY OF THE U.S. GOVERNMENT. THIS REPORT SHALL NOT BE MODIFIED WITHOUT THE WRITTEN APPROVAL OF RAL. THE RESULTS REPORTED APPLY ONLY TO THE

1512 S BATAVIA AVENUE GENEVA, IL 60134 630-232-0104 An MALION Technical Center

RIVERBANK.ALIONSCIENCE.COM FOUNDED 1918 BY WALLACE CLEMENT SABINE

Test Report

EZOBORD2018-10-03

Page 7 of 9

APPENDIX B: Instruments of Traceability

Specimen: Ceiling Baffle system 2 in. (50 mm) Rombo/Nelio (See Full Report)

		Serial	Date of	Calibration
Description	Model	<u>Number</u>	Certification	<u>Due</u>
System 1	Type 3160-A-4/2	System 1	2018-08-09	2019-08-09
Bruel & Kjaer Mic And Preamp C	Type 4943-B-001	2311439	2018-03-27	2019-03-27
Bruel & Kjaer Pistonphone	Type 4228	2781248	2018-08-06	2019-08-06
Omega Digital Temp., Humid. And Pressure Recorder	OM-CP- PRHTemp2000	P97844	2018-02-03	2019-02-03

END





Riverbank Acoustical Laboratories 1512 S. Batavia Ave. Geneva, IL 60134-3302

Tel: 630-232-0104 Fax: 630-232-0138

Email: RAL@alionscience.com

FOR: **ezoBord** Report Referenced: **RAL-A18-331**

Elgin, IL Page 1 of 2

CONDUCTED: 2018-10-03

ON: Ceiling Baffle system 2 in. (50 mm) Rombo/Nelio (See Full Test Report for Details)

Appendix C to ASTM C423 Sound Absorption Test

Non-standard calculation of equivalent NRC Rating and Absorption Coefficients from spaced absorbers.

At this time ASTM C423 does not provide a standard method for determining absorption coefficients of spaced object absorbers. Tests of a set of sound absorbing objects spaced apart from each other will yield higher absorption rates than a specimen joined together as a single patch (A-Mount or E-Mount). For this reason it is unfair to provide NRC or absorption coefficient ratings for specimens that consist of a spaced set of absorbers. Despite this, the architectural industry has expressed great demand for a simple "single number" rating for these treatments. Likewise, acoustical consultants desire equivalent absorption coefficient data for use in acoustical modeling programs. The following is an attempt to appease these demands until ASTM develops a standard method for calculation. Several alternate non-standard calculation methods are provided. Riverbank Acoustical Laboratories prefers method 1.

Method 1) Apparent Sound Absorption Coefficient calculated from total test surface area covered.

The total sound absorption yielded by the specimen is divided by the total surface area of the test surface covered by the suspended specimen, including intermediate spaces. The specimen rigging covered 5.92 m² (63.74 ft²) of horizontal test surface area. With an additional 298.45 mm (11.75 in.) of width to account for the space between these baffles and what would be the next baffle in a larger array, the area comes to 6.64 m² (71.49 ft²). Apparent Noise Reduction Coefficient (NRC) rating and Sound Absorption Average (SAA) figures are calculated from this data based on the methods described in ASTM C423-17. This may be the most accurate method for comparing specimen arrays to ceiling tile products. In acoustical modeling applications, the apparent sound absorption coefficient data can be extrapolated across an entire horizontal surface or plane for approximation of specimen array performance (assuming specimen spacing is similar to that tested).

Method 2) Apparent Sound Absorption Coefficient calculated from total exposed surface area of specimen.

The total sound absorption yielded by the specimen is divided by the total surface area of all exposed specimen faces, as obtained from client CAD drawings (13.36 m² (143.77 ft²)). Apparent Noise Reduction Coefficient (NRC) rating and Sound Absorption Average (SAA) figures are calculated from this data based on the methods described in ASTM C423-17. This method shows the actual absorption occurring at the exposed surfaces, but does not provide a fair comparison with materials mounted as a uniform patch (in A-mount or E-mount).



An A LION Technical Center

Riverbank Acoustical Laboratories 1512 S. Batavia Ave. Geneva, IL 60134-3302

Tel: 630-232-0104 Fax: 630-232-0138

Email: RAL@alionscience.com

FOR: ezoBord Report Referenced: RAL-A18-331

CONDUCTED: 2018-10-03 Page 2 of 2

Appendix D: Data Note: See full test report for details of mounting position, spacing and configuration as these parameters greatly affect sound absorption performance.

			Method 1	Method 2
	Specimen Abso	rption	Apparent	Apparent
			Abs. Coefficient	Abs. Coefficient
Freq.	a	a	From Total	From Total
(Hz)	Sabins	Sabins / Unit	Coverage Area	Exposed Surface
21.5	-20.05	-2.23	-0.28	Area -0.14
31.5	-20.03 -1.46	-0.16	-0.28	-0.14
40				+
50	9.01	1.00	0.13	0.06
63	-8.46	-0.94	-0.12	-0.06
80	3.91	0.43	0.05	0.03
100	7.72	0.86	0.11	0.05
125	16.25	1.81	0.23	0.11
160	12.26	1.36	0.17	0.09
200	20.06	2.23	0.28	0.14
250	24.07	2.67	0.34	0.17
315	29.92	3.32	0.42	0.21
400	33.21	3.69	0.47	0.23
500	39.65	4.41	0.56	0.28
630	43.82	4.87	0.62	0.30
800	46.34	5.15	0.66	0.32
1,000	55.79	6.20	0.79	0.39
1,250	61.86	6.87	0.88	0.43
1,600	69.72	7.75	0.99	0.49
2,000	76.34	8.48	1.08	0.53
2,500	82.99	9.22	1.18	0.58
3,150	83.81	9.31	1.19	0.58
4,000	85.35	9.48	1.21	0.59
5,000	89.05	9.89	1.26	0.62
6,300	91.89	10.21	1.30	0.64
8,000	93.93	10.44	1.33	0.65
10,000	93.78	10.42	1.33	0.65
12,500	102.13	11.35	1.45	0.71
,		Apparent NRC:	0.70	0.35
		Apparent SAA:	0.69	0.34

Prepared by_

Malcolm Kelly

Acoustical Test Engineer